



## Making a Calf Blanket

\* Protected Under 18 U.S.C. 70

Oklahoma Cooperative Extension Service • Division of Agricultural Sciences and Natural Resources

Cifford H. Burton Emertis Dairy Specialist

Curtis W. Richardson Emertis Dairy Specialist

It is difficult to fit a dairy calf without using a blanket. The blanket keeps the calf clean and it also keeps the hair in good condition. The calf should be blanketed at least four to six weeks before the first show date.

## **Procedure and Materials**

- 1. Secure burlap sacks, snaps, rings, and buckles.
- 2. Split sacks.
- 3. Lay sacks over the heifer's back.
- 4. Take measurements for blanket (Figure 1).
- 5. Make a blanket according to descriptions in Figure
- 6. Follow the fitting instructions for the blanket and securing of snaps, etc. (Figure 3).
- 7. Follow steps for the proper removal of a blanket.

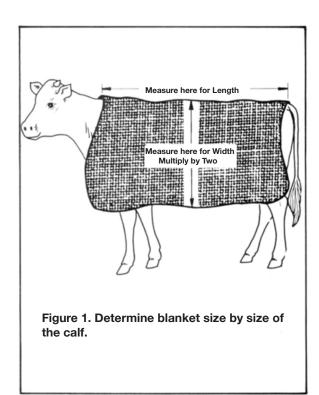
## **Discussion**

- Blanketing is not a substitute for brushing and grooming.
- If the hair of the animal is long and coarse, the sacks may be doubled to make a heavier blanket. You may need several layers of sacks in the blanket when fitting for a spring show.
- 3. Always put the blanket on the shoulders first and pull it toward the rear.
- 4. Do not put a clean blanket on a dirty heifer.
- 5. Do not put a dirty blanket on a clean heifer.
- Blanketed calves should be kept in a dark, cool, wellbedded stall.
- Yearlings and cows should be kept blanketed during the day. They may be allowed to graze at night until about three weeks prior to show time.
- 8. Confinement day and night for three weeks prior to show day will accustom the animal to drink water from a bucket or tub and to be content under show conditions.

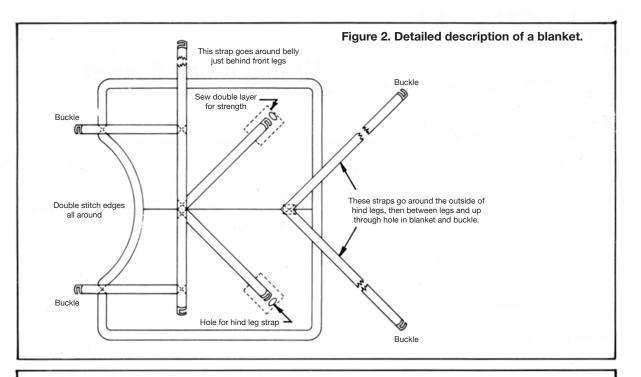
9. When removing the blanket from the animal, after unfastening all snaps and buckles, fold the rear 1/3 of the blanket forward. Lift the blanket gently upward and backward.

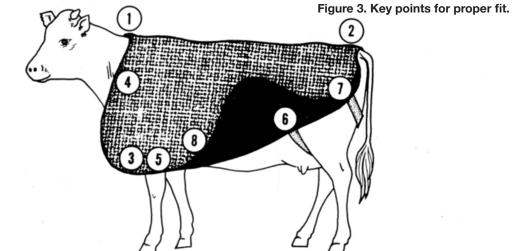
## Questions

- 1. Why should I blanket my calf?
- 2. When should I blanket my calf?
- 3. Where should I keep the blanketed calf?
- 4. Are cows and heifers handled the same way when blanketed?
- 5. When should the blanket be made in double thickness?
- 6. Does blanketing eliminate all brushing and grooming?



Oklahoma State University





- To ensure proper fit, there are serveral factors that need to be followed. The blanket should be made so that the front edge will cover the withers (1) and lower point of the shoulders (3). The back edge should come to the tail setting, (2) but not so far that it would be difficult to keep clean.
- The straps should be fastened at points (4, 5, 6,) and (7) on both sides, then the ends may be tied together or some device may be arranged for fastening these straps rather than tying.
- The blanket should come an inch or two below the belly at (8).
- In order to prevent tearing out, a four to six inch square of heavy material may be sewn on at each point where the straps are attached.
- It may be necessary to sew two or more bags together, depending on size of the blanket made.
- The straps should all be sewn on the underside of the blanket.

Oklahoma State University, in compliance with Title VI and VII of the Civil Rights Act of 1964, Executive Order 11246 as amended, Title IX of the Education Amendments of 1972, Americans with Disabilities Act of 1990, and other federal laws and regulations, does not discriminate on the basis of race, color, national origin, sex, age, religion, disability, or status as a veteran in any of its policies, practices, or procedures. This includes but is not limited to admissions, employment, financial aid, and educational services.

Issued in furtherance of Cooperative Extension work, acts of May 8 and June 30, 1914, in cooperation with the U.S. Department of Agriculture, Samuel E. Curl, Director of Oklahoma Cooperative Extension Service, Oklahoma State University, Stillwater, Oklahoma. This publication is printed and issued by Oklahoma State University as authorized by the Dean of the Division of Agricultural Sciences and Natural Resources and has been prepared and distributed at a cost of \$.20 per copy. 0404.

150.2